

## The Professionals for **Testing, Charging** and **Starting**: Battery service devices

55




### **Battery service**: by Bosch

- ▶ BAT 110 - Portable battery tester
- ▶ BML 2415
- ▶ New! BAT 131 Portable battery tester - Electronic charger
- **BML 2415 FW** Electronic charger (fire service version)
- ▶ BAT 490
- ▶ BAT 415 / 430 High-frequency charger - High-frequency charger
- ▶ BSL 2470
- W 200 S **BAT 250**
- Rapid-start charger - Workshop charger
- Non-system-connected
- start-assist measure ▶ BAT 251
  - Non-system-connected start-assist measure



### **Battery service**: by Bosch



### Modern test technology boosts expertise in workshops

With each new generation of vehicles, the scope of electrical and electronic systems widens. They increasingly replace mechanical and hydraulic components.

Features that delight customers with more driving comfort and product quality are making completely new demands to the capacities of workshops.

Innovations in automotive technology like the CAN data bus and new legal requirements call for ever more qualified diagnostics in repairs and maintenance.

### System networks define the workshop business of tomorrow

In tomorrow's cars, complex systems are linked up with each other. Thus, the replacement of spare parts is only possible using qualified diagnostics information.

### The battery: The center of power supply for innovative car components

Battery services make top demands to testing devices in use these days as well. The charging process has to be free of voltage peaks that cause sensors to malfunction. Bosch battery chargers allow starter batteries to be charged in a protective manner even while they are in place. Large power reserves provide successful start assistance under all temperature conditions.

When testing the state of a battery, flexible use is of utmost importance: Bosch battery testers allow 12 V batteries as well as alternators with 12 V nominal voltage to be tested quickly and easily anywhere.

### **Battery testers**: Test with the best



#### Battery tester BAT 110

### 0 986 AT0 550

The BAT 110 is a fast, reliable and easy to use battery tester for all 12 V-lead-acid-batteries (standard, maintenance-free, gel batteries and fleece batteries / AGM). In addition to performing battery diagnosis and displaying the battery status, BAT 110 is capable of testing 12 V starter and charging systems.

The four digit numerical display as well as the three LED indicators and scrollable arrow keys enable an easy and intuitive handling of the device (no language output required). In addition, the BAT 110 offers a wide range of testing norms, such as SAE, EN, DIN, IEC, CCA and JIS.

A convertion table for the JIS norm is attached on the backside of the device. The battery tester furthermore distinguishes itself by a robust and solid housing, suitable for any workshop.

| Technical data          |   |
|-------------------------|---|
| Battery nominal voltage | 12 V  |
| Scope of test           | 200 A to 900 A complying with SAE/EN<br>120 A to 550 A complying with DIN/IEC<br>200 A to 850 A complying with CCA<br>JIS conversion table on the back of the<br>device |
| Dimensions (W x H x D)  | 197 x 98 x 40 mm<br>(7.6″ x 3.9″ x 1.6″)  |
| Weight                  | approx. 295 g   |

#### Battery tester BAT 131 (with integrated printer)

Perfectly suitable for testing 6 V and 12 V starter batteries (lead-acid, gel and fleece batteries/AGM). The load free test procedure provides fast, precise and reliable measurement results.

- Optimized test algorithm to test new/unused/in-stock batteries
- Extended test for 12 V and 24 V starting/charging system
- Stores up to 100 test reports; USB port for report downloads and future software updates
- ▶ 3 m replaceable cable enables flexibility

| Order numbers        |               |
|----------------------|---------------|
| BAT 131 EMEA         | 0 684 400 731 |
| BAT 131 NAFTA        | 0 684 400 732 |
| BAT 131 AP/LA        | 0 684 400 733 |
| Amp clamp (optional) | 1 681 354 034 |

| Technical data                  |   |
|---------------------------------|---|
| Battery nominal voltage         | 6 V/12 V  |
| Application                     | Pass. car/comm. vehicle, motorcycle, marine <sup>1</sup>  |
| Battery types                   | Lead-acid, gel, fleece/AGM $^2$                           |
| Test standards                  | CCA, JIS, EN, DIN, SAE, IEC,<br>EN2, CA, MCA <sup>3</sup> |
| Battery size (in acc. with CCA) | 100 – 2 000 A   |
| Starting/charging system test   | 12 V/24 V   |
| Printer                         | Integrated thermal printer                                |
| Menu languages                  | 21 <sup>4</sup>   |
| Dimensions (B x W x T)          | approx. 270 x 113 x 50 mm                                 |
| Weight                          | approx. 700 g   |
| Operating temperature           | 0 °C - 40 °C  |

<sup>1</sup> Marine application not present in AP variant

<sup>2</sup> Flat and spiral

<sup>3</sup> CCA, CA and MCA are not present in EMEA variant

<sup>4</sup> Six languages for AP/LA variant, three languages for NAFTA variant

# **Electronic chargers**: full charge, full power



### BML 2415

#### 0 687 000 025

Output voltage is free of interference and voltage peaks and allows battery charging directly on the vehicle electrical system without disconnecting the battery (DIN 40839, interference emission level I). Electrical components like airbags, ECUs and others are protected against damage during charging. The device is safe against over charging and overflow. Display for charge status, interference and reverse polarity. Switch for 12 V / 24 V. Switch for temperature range of the battery.

- Suitable for trickle charging and floating-mode operation
- Charging of exhaustive-discharge batteries possible
- Battery charge current continuously adjustable
- Charging cable 4 mm<sup>2</sup>, with insulated charging clamps, approx. 2 m long

| Technical data                     |  |
|------------------------------------|--|
| Power input                        | 280 W  |
| Mains voltage                      | 230 V / 50-60 Hz   |
| Rated current<br>12 V<br>24 V      | 15 A arithmetical / 22.5 A effective<br>10 A arithmetical / 15.0 A effective |
| Charging characteristic            | WU   |
| Voltage limitation<br>12 V<br>24 V | 13.8 V warm / 14.4 V cold<br>27.6 V warm / 28.8 V cold                       |
| Dimensions (W x H x D)             | 260 x 165 x 283 mm   |
| Weight                             | 7.4 kg   |

### BML 2415 FW

#### 0 687 000 013

Technical equipment like BML 2415. Additionally comes with a 5-m-long charging cable and plug based on DIN 14 690 as well ceiling mounting fixture.

| Technical data   |  |
|--|--|
| Power input  | 330 W  |
| Mains voltage  | 230 V / 50-60 Hz   |
| Rated current<br>12 V<br>24 V                                | 12 A arithmetical / 18 A effective<br>10 A arithmetical / 15 A effective |
| Charging characteristic                                      | WU   |
| Voltage limitation<br>12 V<br>24 V                           | 13.8 V warm / 14.4 V cold<br>27.6 V warm / 28.8 V cold                   |
| Fitting dimension<br>(without ceiling mount-<br>ing fixture) | 260 x 160 x 250 mm   |
| Weight   | 9.3 kg   |
| Charging cable   | maximum 5 m length,<br>2.5 mm <sup>2</sup> cross-section                 |
| Connector  | complying with DIN 14690   |
| Ceiling mounting fixture                                     | 1.5 kg   |

# High-frequency chargers:

compact and multifunctional



### BAT 415 BAT 430

### 0 687 000 015 0 687 000 016

Compact and solidly built high-frequency charger with multifunctional applications.

The fact that the BAT 415 / BAT 430 is suitable for charging conventional batteries as well as batteries with fixed electrolytes makes it the all-rounder for every car workshop.

The BAT 415 / BAT 430 comes with numerous safety features and makes it possible to charge installed batteries without having to worry about damage to the board electronics.

### Product features of high-frequency chargers BAT 415/430

- ▶ BAT 415, charging mode for 12 V
- BAT 430, charging mode 12 V / 24 V with automatic switchover
- Microprocessor-controlled charge control, suitable for lead-acid batteries of any type (maintenance-free batteries, standard batteries, gel batteries and fleece batteries / AGM)
- Reduced charge time thanks to optimized charge process
- Continuously adjustable, regulated charge current
- Charge on vehicle electrical system
- ► Floating and backup mode
- Saw tooth preservation charge
- Overcharge protection
- Reverse-polarity protection only allows charging with correct connection
- Protective charge of exhaustive-discharge batteries
- LEDs for system status display
- Temperature switch (warm/cold)
- Comprehensive documentation in 8 languages
- Device for cable storage
- Solid housing

# **High-frequency chargers**: technical data



| Technical data   | BAT 415  | BAT 430  |
|--|--|--|
| Battery types  | Maintenance-free batteries,<br>standard batteries,<br>gel batteries,<br>fleece batteries (AGM) | Maintenance-free batteries,<br>standard batteries,<br>gel batteries,<br>fleece batteries (AGM) |
| Power input  | 280 W  | 950 W  |
| Mains voltage  | 230 V / 50-60 Hz   | 230 V / 50-60 Hz   |
| Rated current in the 12 V mode<br>Rated current in the 24 V mode                     | 15 A   | 30 A<br>30 A   |
| Charge current   | continuously adjustable, regulated by microprocessors  | continuously adjustable,<br>regulated by microprocessors                                       |
| Charging characteristic  | $I_1U_1I_2aI_3aI_3$  | $I_1U_1I_2aI_3aI_3$  |
| Voltage limitation in the 12 V mode<br>Voltage limitation in the 24 V mode           | 14.0 V warm / 14.4 V cold  | 14.0 V warm / 14.4 V cold<br>28.0 V warm / 28.8 V cold   |
| Dimensions (W x H x D)   | 260 x 160 x 250 mm   | 260 x 160 x 250 mm   |
| Length of charge cable   | 2 m  | 2.5 m  |
| Charge clamps  | fully insulated  | fully insulated  |
| Charging on vehicle electrical systems   | yes  | yes  |
| Trickle charging   | yes, "saw tooth preservation"  | yes, "saw tooth preservation"  |
| Floating-mode operation in the 12 V mode<br>Floating-mode operation in the 24 V mode | 13.5 V / 15 A max.   | 13.5 V / 30 A max.<br>27.0 V / 30 A max.   |
| Backup mode in the 12 V mode<br>Backup mode in the 24 V mode                         | 12.0 V / 3 A max.  | 12.0 V / 2 A max.<br>24.0 V / 2 A max.   |
| Overcharging protection  | overflow and overcharge protection   | overflow and overcharge protection   |
| Reverse-polarity protection  | Operates only when<br>charging clamps are connected<br>with correct polarity                   | Operates only when<br>charging clamps are connected<br>with correct polarity                   |
| Charging of exhausted batteries  | Protective pre-charging  | Protective pre-charging  |
| Weight   | 4.0 kg   | 5.0 kg   |

# The multitalent: **BAT 490**

### BAT 490 230 V BAT 490 100 V

### 0 687 000 049 0 687 000 050

Compact and solid high-frequency charger with versatile application. An "all-rounder" for the workshop, service station, and battery retail outlets.

The powerful battery charger is suitable for charging all 12 V- or 24 V- lead-acid batteries, particularly batteries with fixed electrolyte gel batteries or fleece batteries / AGM).

The floating-mode operation of the BAT 490, with intensities of current up to 90 A, stabilizes the vehicle electrical system during diagnosis and reprogramming of control units, this making the device essential in every modern workshop.

### Product features of high-frequency charger BAT 490

- Charging mode for 12 V- / 24 V- lead-acid batteries
- Automatic detection of 12 V- or 24 V- System
- Variable charge current intensity in the expert mode (0-90 A)
- Shorter charging times due to optimized charging process
- Infinitely variable, regulated charging current
- Charging at vehicle electrical system
- Floating-mode operation and backup mode
- Sawtooth trickle charge
- Protection against polarity inversion, overcharge and short circuits
- Solid housing

### Efficient work is enabled by the new working modes:

- Standard program for simple and rapid charging
- Expert program with flexible charge parameters

Radio codes and control unit programming remain unaffected.

| Technical data  |  |
|---|--|
| Charge current intensity                                | Max. 90 A  |
| Length of the charging cable                            | 2 x 3 m  |
| Cross-section charging cable                            | 10 mm²   |
| Power input   | 1,600 W  |
| Weight  | 10.5 kg  |
| Charging characteristic "Standard"                      | I <sub>1</sub> U <sub>1</sub> I <sub>2</sub> aI <sub>3</sub> aI <sub>3</sub> |
| Charging characteristic "Expert"                        | IU <sub>1</sub> oU <sub>2</sub>  |
| Final charge voltage, standard (temperature-controlled) |  |
| 12 V  | 14.0 V – 14.4 V  |
| 24 V  | 28.0 V – 28.8 V  |
| Backup mode   | 12.0 V / 24.0 V<br>max. 10 A   |
| Floating-mode operation                                 | 13.5 V / 27.0 V<br>max. 90 A / 45 A  |
| Function temperature range                              | 0°C-40°C   |
| Mains voltage / density                                 | 230 V, 50 / 60 Hz (0 687 000 049)  |
|   | 100 V, 50 / 60 Hz (0 687 000 050)  |
| Battery nominal voltage                                 | 12 V / 24 V  |
| Protection type (DIN 40050)                             | IP 20 D  |
| Safety class (DIN 40530)                                | 1  |
| Dimensions (W x H x D)                                  | 300 x 200 x 390 mm   |
| Emitted interference level                              | DIN 40839 emitted interference level I                                       |

### Battery service: Accessories

Transport cart1 687 012 102Fig. top left: with three shelves, free-running rollers,<br/>brake.

| Technical data         |                      |
|------------------------|----------------------|
| Color                  | black                |
| Dimensions (W x H x D) | 685 x 1,135 x 550 mm |
| Weight                 | approx. 20.0 kg      |

| Crocodile clips | Red handle  | 8 787 955 003 |
|-----------------|-------------|---------------|
|                 | Blue handle | 8 787 955 004 |

Without Fig.: Load current up to 1,000 A. Connection to charging cable up to 50 mm<sup>2</sup> via threaded bushing. Particularly solid clip made of red bronze, fully insulated. Copper wire for improved conductivity.

| Technical data         |                   |
|------------------------|-------------------|
| Dimensions (W x H x D) | 155 x 130 x 30 mm |
| Weight                 | 0.45 kg           |

| Crocodile clips      | Red handle                    | 8 784 490 027      |
|----------------------|-------------------------------|--------------------|
|                      | Black handle                  | 8 784 490 026      |
| Fig. top center: Loa | d current up to 20            | A. Connection to   |
| charging cable up to | o 4 mm <sup>2</sup> soldered. | Nickel-coated sur- |
| face.                |                               |                    |

| Technical data         |                 |
|------------------------|-----------------|
| Dimensions (W x H x D) | 90 x 55 x 15 mm |
| Weight                 | 0.05 kg         |
|                        |                 |

### Crocodile clips Red handle 8 787 955 013 Blue handle 8 787 955 014

Fig. top right: Load current up to 600 A. Connection to charging cable up to 25 mm<sup>2</sup> via cable lugs A 6. Clip made of sheet steel, reinforced jaws, leaded surface, fully insulated. Copper wire for improved conductivity.

| Technical data         |                   |
|------------------------|-------------------|
| Dimensions (W x H x D) | 155 x 130 x 20 mm |
| Weight                 | 0.3 kg            |

### **Rapid-start chargers**: BSL 2470





### BSL 2470

### 0 687 000 101

Rapid-start charger for charges and starts. Electrical components are protected against damage during starts and charges (DIN 40839, interference emission level I). Voltage selection switch for 12 V and 24 V. Continuously adjustable charge current. Switch for exhaustive-discharge batteries. Switch for temperature-compensated charges. Charges based on WU charging characteristic. Ampere meter, charging cable 3 m, with fully insulated charging clamps, overcharge protection.

| Technical data                |                                     |                       |                            |  |  |  |
|-------------------------------|-------------------------------------|-----------------------|----------------------------|--|--|--|
|                               | Battery<br>voltage                  | Rated current arithm. | Rated current<br>effective |  |  |  |
| Charging                      | at 12 V<br>at 24 V                  | 140 A<br>88 A         | 210 A<br>132 A             |  |  |  |
| Start assist<br>at 1 V / cell | at 12 V<br>at 24 V                  | 250 A<br>220 A        | 375 A<br>330 A             |  |  |  |
| Power input                   | 2,800 W                             |                       |                            |  |  |  |
| Mains voltage                 | 230 V / 50 Hz                       |                       |                            |  |  |  |
| Dimensions (W x H x D)        | 400 x 725 x 265 mm (without handle) |                       |                            |  |  |  |
|                               | 400 x 930 x 330 mm (with handle)    |                       |                            |  |  |  |
| Weight                        | approx. 29 kg                       |                       |                            |  |  |  |

### Workshop chargers: W 200 S



### W 200 S

### 7 780 100 018

With combination switch for normal- and rapid-charge start assist and 5-stage charge current setting. Charging time continuously adjustable with automatic switch (2 h max). Ampere meter, charging cable 2.7 m, with charging clamps, safety device against overcharging. Complies with the accident prevention regulations (UVV) of the German trade association.

| Technical data                |                    |                       |                            |  |  |  |
|-------------------------------|--------------------|-----------------------|----------------------------|--|--|--|
|                               | Battery<br>voltage | Rated current arithm. | Rated current<br>effective |  |  |  |
| Rapid charging                | at 12 V<br>at 24 V | 40 A<br>20 A          | 56 A<br>28 A               |  |  |  |
| Normal charging               | at 12 V<br>at 24 V | 20 A<br>10 A          | 28 A<br>14 A               |  |  |  |
| Start assist<br>at 1 V / cell | at 12 V<br>at 24 V | 130 A<br>100 A        | 150 A<br>125 A             |  |  |  |
| Power input                   | 1,700 W            |                       |                            |  |  |  |
| Mains voltage                 | 230 V / 50-60 Hz   |                       |                            |  |  |  |
| Dimensions (W x H x D)        | 280 x 500 x 250 mm |                       |                            |  |  |  |
| Weight                        | 14.0 kg            |                       |                            |  |  |  |

### Non-mains-operated **start-assist device**: BAT 250 and BAT 251



### BAT 250

### 0 687 000 020

Non-mains-operated start assist with intelligent electronics safety for 12 V vehicle electrical systems to start automobile engines.

### **Product features**

- Start assist is free of interference and voltage peaks
- Reverse-polarity protection
- Non-mains-operated start assist
- Backup mode up to 50 A
- Starts even if battery is removed or defective
- Protection from overcharge / exhaustive discharge
- ▶ BAT 250 can be charged with 12 V car outlet

| Technical data                      |                    |
|-------------------------------------|--------------------|
| Nominal voltage                     | 12 V               |
| Start-assist current                | 700 A              |
| Cross-section of startassist cables | 25 mm <sup>2</sup> |
| Length of startassist cables        | 2 m                |
| Weight                              | approx. 15.0 kg    |

#### **Delivery includes**

Basic device including start assist cable, 220 V charge cable and charge cable for 12 V car outlet.

### BAT 251

#### 0 687 000 021

Non-mains-operated start assist with intelligent electronics safety for 12 V vehicle electrical systems, to start large diesel engines, even at extremely low temperatures.

### Product features

- Start assist is free of interference and voltage peaks
- Reverse-polarity protection
- Non-mains-operated start assist
- ▶ Backup mode up to 50 A
- ► Starts even if battery is removed or defective
- Protection from overcharge / exhaustive discharge

| Technical data                      |                    |
|-------------------------------------|--------------------|
| Nominal voltage                     | 12 V               |
| Start-assist current                | 1,400 A            |
| Cross-section of startassist cables | 35 mm <sup>2</sup> |
| Length of startassist cables        | 2 m                |
| Weight                              | approx. 26.0 kg    |

### **Delivery includes**

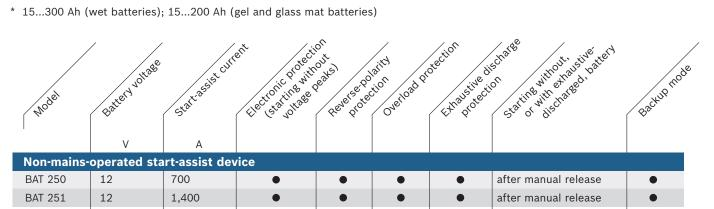
Basic device including start assist cable and 220 V charge cable.


| Special accessories                 | Order number  |
|-------------------------------------|---------------|
| Transport trolley with solid-rubber | 1 688 003 196 |
| tires suitable for BAT 250 and      |               |
| BAT 251                             |               |

### Battery service: **Program overview**

| Model                             | Chaisting of | et est station | n sating | Baching Des | rctateine Paque | Charging Perer | Chat Chat | protection<br>protection<br>Bastery | ed batteries<br>Notase<br>Rated cu<br>arithm. | effective  | AV<br>Characteristic                       | Starten calai   |
|-----------------------------------|--------------|----------------|----------|-------------|-----------------|----------------|-----------|-------------------------------------|---|------------|--|-----------------|
| Electronic c                      | hargers      |                |          |             |                 |                |           |                                     |   |            |  |                 |
| BML 2415 FW<br>BML 2415           | •            | •              | •        | •           |                 | •              | •         | 12/24<br>12/24                      | 12<br>15                                      | 18<br>22.5 | WU<br>WU                                   | 12150<br>12180  |
| High-freque                       | ncy char     | gers           |          |             |                 |                |           |                                     |   |            |  |                 |
| BAT 415<br>BAT 430                | •            | •              | •        | • •         |                 | •              | •         | 12<br>12/24                         | 15<br>30                                      | -          | $I_1U_1I_2aI_3aI_3$<br>$I_1U_1I_2aI_3aI_3$ | 12150<br>15300* |
| BAT 490<br>- Standard<br>- Expert | •            | •              | •        | • •         | •               | •              | •         | 12/24<br>12/24                      | 90/45<br>90/45                                | -          | $I_1U_1I_2aI_3aI_3$<br>$IU_1oU_2$          | 15450<br>15450  |
| Rapid-start<br>BSL 2470           | chargers     |                |          |             |                 |                |           | 12/24                               | 140/88  | 210/132    | WU   | 12400           |
| Workshop c                        |              |                |          |             |                 |                |           | 12/24                               | 40  | 56         | W  | 36210           |

\* 15...300 Ah (wet batteries); 15...200 Ah (gel and glass mat batteries)





## Bosch Battery Chargers and their Characteristics

| Battery charger                     | Charging characteristics<br>Abbreviation<br>at 12 V/ 24 V                    | Simplified representation | Course of charging over time   |
|-------------------------------------|--|---------------------------|--|
| BML 2415 FW<br>BML 2415<br>BSL 2470 | WU<br>BSL 2470   | U W                       | Ud Ma  |
| W 200 S                             | W  | Va<br>W                   | Ud La Ud   |
| BAT 415 / BAT 430                   | I <sub>1</sub> U <sub>1</sub> I <sub>2</sub> aI <sub>3</sub> aI <sub>3</sub> |                           |  |
| BAT 490 "Standard"                  | I₁U₁I₂aI₃aI₃   |                           |  |
| BAT 490 "Expert"                    | IU <sub>1</sub> oU <sub>2</sub>  |                           | $U = \begin{bmatrix} 1 & 1 & 1 \\ 1 & 1 & 1 \\ 1 & 1 & 1 \\ 1 & 1 &$ |

- I Constant current characteristic curve
- U Constant voltage characteristic curve
- W Falling characteristic curve
- a Automatic shutoff
- e Automatic reactivation
- t Charging time (resistance characteristic curve)
- 0 Autonomous switchover

## Battery charging technology from **A to Z**

Direct battery charging on the vehicle electrical system

More and more electrical consumers provide a major degree of safety and comfort in motor vehicles. As a result, highly sensitive components, such as airbags, ECUs, alternators, car phones, CD players, etc., need to be protected from voltage peaks when the battery is being charged. Up until now, the battery had to be disconnected from the vehicle electrical system for that purpose. The electronic and high-frequency chargers by Bosch enable the charging of batteries on the vehicle electrical system without any impairment of the vehicle electronics. This translates into significantly improved safety and convenience for workshop services.

- No more cumbersome battery removals or disconnecting
- The data memories of car radios, ECUs, phones, board computers, etc., are preserved
- Electrical consumers (airbags, ECUs, etc.) are protected
- No hazardous battery gassing even during trickle charging
- Batteries can be charged when electrical consumers are connected (floating mode)
- Brief charging time due to large power reserves with IU / IWU characteristic

### Trickle charging

A battery is connected to the charger for charging over a prolonged period of time, e.g., for preserving camper and motorcycle batteries during winter.

### Gassing voltage

For 12 V batteries, this voltage limit is approximately 14.4 V. If the gassing voltage is exceeded during charging, the battery significantly begins to gas. This leads to water losses in the battery resulting in the risk of detonating gas. In order to prevent this, the charge voltages of the charger have to be limited to 14.4 V (2.4 V / cell) or 13.8 V (2.3 V / cell) for 12 V batteries.

### **Reverse-polarity protection**

The purpose of reverse-polarity protection is to prevent reverse polarity of the crocodile clips of the charger. Usually a minimum voltage in the battery is required for reverse-polarity protection to work. Refer to the instruction manual of the charger before using it.

### Floating mode

In floating mode, both chargers and consumers are connected to the battery. That means that, during the charge process, consumers receive power from the battery at the same time. The electronics of the charger prevent the battery from overcharging.

### Start assist

The start assist function supports the battery when the vehicle is started. The high amount of current necessary is generated by the increased short-term power of the charger. Caution: The start assist is only possible for vehicles whose manufacturers do not discourage it in the instruction manual.

### Rapid charging / fast charging

A battery is charged with high initial charge current. Once the gassing voltage (2.4 V / cell) is reached, the device either has to be shut off or the current has to be lowered.

### Backup mode

When a battery is replaced or removed, the charger initiates storage to preserve the data memories of car radios, car phones and others. In this case, current output is limited.

### Exhaustive-discharge batteries

Batteries with a cell voltage of less than 1 V are called exhaustive-discharge batteries. If they are not immediately recharged, they become subjected to damage as time goes by.

### **Bosch**: Bringing you the workshop of the future

### Professional testing, starting, and charging with the battery service devices from Bosch

- Comprehensive program for testing, starting, charging
- ▶ The optimal solution for all workshop requirements, today and in future
- Rugged design and simple operability

### Workshop tip:

Professional battery service is rounded off by the comprehensive range of batteries from Bosch.

The right battery and optimal starting power for every vehicle type, also for commercial vehicles and motorcycles.

### **Robert Bosch GmbH**

Automotive Aftermarket **Business Unit Diagnostics** 

73201 Plochingen Germany www.bosch-diagnostics.com







**Bosch batteries S3-S4-S5 with** 

Always the right battery technology that meets the high quality demands of international original equipment

**PowerFrame technology** 

for cold start and capacity.